An Outline of Yawatahama

Yawatahama City is located in western Ehime, at the tip of Sadamisaki Peninsula. The total land area is 132.68km. The city faces the Seto Inland Sea to the north, the Uwa Sea to the west, and commands a view of Kyushu across the Bungo-suido Channel.

The coastline has steep hills extending to the shore which form a unique sawtooth coastline called the Ria coast, and is known for its

The city has long been popular with offshore and inshore fisheries and its quiet water is suitable for fish and other sea product farming. Yawatahama Port boasts some of the largest natural fish catches in western Japan. The port is called the western entrance of Shikoku and is the hub of water traffic between Kyushu and Shikoku. Annually, 700,000 people use this port for traveling.

The Unshu Mikan oranges that Yawatahama produces are well known for their excellent quality throughout Japan. They have been developed to the current level of quality through generations of farmers' painstaking efforts. They are produced in the mild climate with sea breeze and with what we call , the Three Suns: the sunlight sent directly from the sky, the sunlight reflecting off the water, and the sunlight reflecting off the land. In fall, the lattice fields on the hillsides are bright with the oranges' golden color, which is the typical scenery in Yawatahama that we wish to leave for future generations.

Access

Honai-cho

Yawatahama City

Seiyo City

fkata Town

Oshima Island

Pseudotachylyte

Chioshima

1sland



Enquiries

Yawatahama City

1-1-1 Kitahama, Yawatahama, Ehime 796-8501 Tel: (0894) 22-3111 Yawatahama City Industry and Tourism Section http://www.city.yawatahama.ehime.jp/

---- Ferry

Road

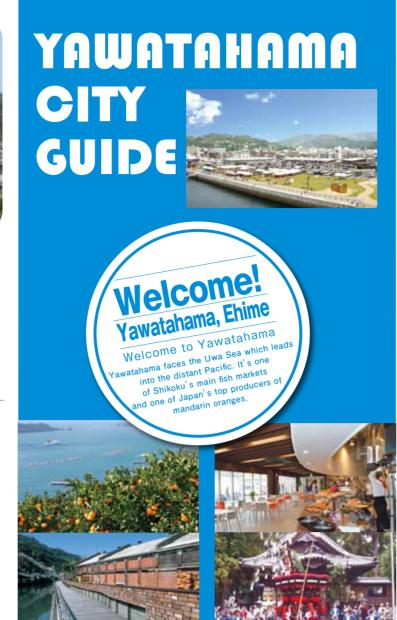
Expressway

Facebook http://www.facebook.com/yawatahama.kankou





Please book accommodation in advance. Area code (0894)



All the information you need for visiting Yawatahama







At the local produce corner fresh citrus and other fruits vegitables, and local specialties are sold. The restaurant section consists of a food court and At the Dova restaurant, special menus with reasonably cafeteria. Local specialty



The fish and other sea products caught that day are sold at the market price to restaurants and regular consumers. The freshness, reasonable prices, and variety of the produce, as well as our high spirits, contribute to the market name, Doya (meaning "Look how good

Doya Restaurant



priced fresh sea products and BBQ with your choice of ingredients are offered. In winter, enjoy the Doya Market original seafood pot. In Yawatahama, seafood city, enjoy the delicious fresh foods to your heart's content.

Potter around on a rental cycle **Pottering** You can rent bicycles from Yawatahama Minatto and

Why not potter around Yawatahama on a bicycle?

You're sure to find something interesting

Station ©Electric bicycles OCity cycles etc.

Mecenat Drive.

500 Yen or more Rord City Cycl 400 Yen or more 300 Yen or more

Electric Tandem Bicycle



Mecenat Drive Address: 1 Ekimae, Yawatahama Tel: 0894-22-0266

Umebijin

Brewery

Rediscover the attractions of Yawatahama

Yawatahama

Tel: 0894-21-3710

Honai Street Stroll

A town of progressive industry and history. Mining, shipping and manufacturing were particularly active, and if you walk through the town you can find nostalgic traces of these industries. It's an attractive town with many historically valuable buildings.



Shiraishi Wataro Residence A western style building owned by When it was completed in 1933, the

Wataro Shiraishi, who made his newels were used for illumination ound the building there are urious residences of business



rtune operating a mining business
the late Meiji 30s (1903-1906).

The bridge has been used as a location for films. The Mokkin Road. wooden promenade beside the ers, which show how prosperous red-brick warehouse is perfect for a

National Tangible Cultural Property Ehime Sanshu (Former Nisshinkan)

Established in 1884 and now the nly silkworm egg producer in Ehime. he Ehime Sanshu building was built 1919. The wooden 3story building nas ornate pediments (isosceles riangular gables) and wainscots a

Yawatahama Street Stroll The fish market of Yawatahama is one of the biggest in

Shikoku. Surrounded by the sea and mountains, it's a



Minato Communication Centre

Address: 1581-23 Okishinden,

Daihoji Temple

An eminent Buddhist monk of the Rinzai School, Kazan Nishiyama served as the head monk in this temple. Kannon Hall, which was modeled after Ginkakuji Temple in Kyoto, and a wooden statue by the sculptor, Hirakushi Tanaka, who studied Zen with Kazan, are notable properties of this temple



Wakamatsu Hata Shop

raditional dye house, founded in 1822, offering high quality linen and cotton dye products, including such things as banners doorway curtains, various hanging products, and stage curtains. The artisanal quality and 200 year tradition of craftsmanship have an of the products are popular as gifts to ship owners, celebrating the launch of a new ship. The workshop is opened to visitors. If you are lucky, you may even be able to talk



started its operation in 1916. A tall brick chimney, which has long been known by local people as a landmark of this area, shows its long history. 5 buildings in the site are registered as cultural assets.

Guide to accommodation in Yawatahama

l	Sanwa Business Hotel			☎ 24−3838		Ne	w Hotel Toyo		☎ 23−1414		
	Matsue Ryokan			☎ 22-0326		Na	gisa Ryokan		☎ 36−2432		
	Business Hotel Suisen		☎ 37-2182		Hai	rbor Plaza Hotel		☎22-0022			
	Sup	oer Hotel Y	awatahama	☎ 20-9000		Por	rt Side Hotel Seto		☎ 22-0264		
	Ma Bu Su Se Bu Mirr	eiwa Ryokan		☎ 22-0009		Ryc	okan Marunishi		☎ 22-0425		
	Business Ryokan Mikotoen			☎ 24-0894		Bus	siness Hotel Yama	aki	☎ 36−3370		
	Mir	Minshuku Chidoriso Kaze-no-Ki		☎ 23-173	☎ 23-1736 Yawatahama Century F			y Hotel Ito	lotel Ito 22-2200		
		/awata ranspo		Taxi	Bus	Re	ent-a-car Rail	Are	ea code (0894)		
E J		Atom Taxi		☎ 22-003	33	R	JR Yawatahama	Station	☎ 22-0495		
	В	lyotetsu N	lanyo Bus	2 22-320	00	T	Sumire Taxi		☎ 22-0250		
	В	Uwajima Jidosha Co., Ltd.		☎22-2400		B	Konan Kanko Bi	us (Ozu) 🕿 (((0893) 25-0045		
	T	Uwajima ł	Hire	☎ 22-047	' 4	T	Fuji Taxi		☎ 22-1000		
/	R	Edel Rent	-a-Car	☎ 36-266	31		Honai Taxi	Toll-free	0120-480-034		
	R	Orix Rent-	-a-Car Yawatahama	☎ 24-133	35	T	Marunouchi Has	sei Kotsu	☎ 22-4500		
	R	JR Station	n Rent-a-Car	☎ 22-049	95	R	Mihara Sangyo DD Yawa	atahama Toll-free	0120-490-109		

a Hire		☎ 22-0474	■ Fu	ıji Taxi		2 22	2-1000							
nt-a-Car		☎ 36-2661	■ Ho	nai Taxi	Toll-free 0120-480-034									
nt-a-Car Yaw	atahama	☎ 24-1335	335 ■ Marunouchi Hassei Kotsu ☎22-4											
			_											
		,0,011.01.00				our rome a car iii	201011001							
		···Uwajima Un-yu Ferry ····Kyushi Orange Ferry												
ferry timetable timetable														
ama 💳 B	eppu		Yawatah	ama 💳	≐ Usuki									
Arrives Beppu	Ferry company	Leaves Yawatahama	Arrives Usuki	Ferry company	Leaves Usuki	Leaves Yawatahama	Ferry company							
03:10	Uwajima	01:15	03:40	Kyushi	00:55*	03:15	Uwajima							
09:10	Uwajima	02:50	05:15	Kyushi	02:40	05:00	Uwajima							
13:05	Uwajima	05:50	08:15	Uwajima	04:45	07:05	Kyushi							
15:50	Uwajima	08:40	11:05	Kyushi	07:45	10:00	Kyushi							
20:15	Uwajima	09:40	12:05	Uwajima	08:50	11:10	Uwajima							
20:30 23:20 Uwajima 11:45		11:45	14:10	Uwajima	11:35	13:55	Kyushi							
		12:45	15:10	Kyushi	12:40	15:00	Uwajima							
Leaves Yawatahama	Ferry company	14:35	17:00	Kyushi	14:40	17:00	Uwajima							
08:25	Uwajima	15:35	18:00	Uwajima	15:40	18:00	Kyushi							
12:30	Uwajima	17:40	20:05	Uwajima	17:30	19:50	Kyushi							
14:00 16:45		18:45	21:10	Kyushi	18:30	20:45	Uwajima							
19:30	Uwajima	21:00	23:25	Kyushi	20:40	23:00	Uwajima							
:50 23:35 Uwajima 22:00 *		22:00 *	00:25	Uwajima	22:20	00:40	Kyushi							
02:35	Uwajima	23:50	02:15	Uwajima	23:55	02:15	Kyushi							
	on Rent-a-Ca oku Bus ahama p imetable ama	nt-a-Car nt-a-Car Yawatahama on Rent-a-Car Yawatahama on Rent-a-Car oku Bus ahama port imetable ama Beppu Arrives Beppu Feny company 03:10 Uwajima 13:05 Uwajima 15:50 Uwajima 20:15 Uwajima 20:15 Uwajima 23:20 Uwajima Leaves Yawatahama Feny company 08:25 Uwajima 12:30 Uwajima 16:45 Uwajima 19:30 Uwajima 19:30 Uwajima	nt-a-Car nt-a-Car Yawatahama on Rent-a-Car oku Bus	### ### #############################	### #################################	### #################################	### #################################							

Yawatahama] tel: (0894) 22-2100 [Beppu] tel: (0977) 21-2364 Usuki] tel: (0972) 63-5118

yushi Orange Ferry (Open 8:30 to 18:00) Car and passenger reservations [Yawatahama] tel: (0894) 22-5094 [Usuki] tel: (0972) 62-5844 tions [Yawatahama] tel: (0894) 22-1070 [Usuki] tel: (0972) 62-4446 Website: www.94ferry.co.jp

Tanaka Yuso LTD. TEL:0894(22)0757

1 06:50 07:12

3 16:00 16:22

0 07:30 07:52 13:30 | 13:52 **3** 16:40 17:02

3rd service is not operating on 1st & 3rd Sundays (except in May), and 2nd & 4th Sundays in May.

All services are not operating from January 1st through January cancelled due to the weather and water conditions

Events



On April 2nd and 3rd, Hina dol are arranged as decorations



(Three Buddha Statues) The Three Buhdda Statue



the festival is when a big demon with a flaming torch on his back climbs to the top of a 20m high pine tree, which is cut **Teyateya Wave (August)**

Kawanazu Hashiramatsu Shinto Blessing (April) This festival is held on the 3rd Saturda and Sunday in April. It originates after eries of fires during the Edo Perio

from various groups parade on the lyrics and music written by Ryodo

Gotanda Hashira Festival(August) The Hashira Festival is held at Ojinomori Park in Gotanda on August 14th. This festival originates from an anecdote about a mountain ascetic training at Kongoin Temple and Motojo Castle during the Warring State period. This fire festival is held to calm and drive out the spirits of diseases.

Honai Autumn Festival(October)

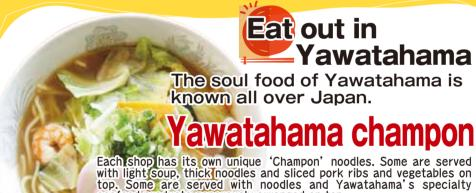


h local shrine. Each



Mountain Bike Race (May) This internationally accredited race attracts

streets are enveloped in the cheerful



seafood products generously arranged on top. Compare each shop's specialty. You will find the unique characteristics of the shop. Not only that, you'll learn about the foods and lives of the locals.



0894-22-3111.



There's even a Yawatahama champon map!

In Yawatahama with a population of 35,000, there are as many as 50 shops which serve Champon noodles. For details,

please call the Yawatahama City Office Commerce, Industry

and Tourist Department, Champon Noodle Information Desk at

西西







Bringing champon

to the world Organizations which aim at activating local economies with Champon noodles meet together to increase the awareness of Champon noodles throughout the world. Yawatahama Champon

group participates in this event. The photo is a scene from the World Champon Noodle Classic 2015 (WCC) in Yawatahama.







2 Jigen-an Blue Stone Wall

Amail is a port town which flourished with a shipping industry and the sailors it employed. The city, including this school. The Middle and In the stone walls made with chlorite-schist, which is known as blue stone, candle stands are embedded for prayers for safe navigation. In former times, local specialties (wax trees, wax, dried sardines) were shipped to the Hanshin Area by sailboats.

Masuminata, designed schools ind hobitation in Howanoishi is known as a viewing spot for cherry blossoms. In spring, cherry trees bloom all at once and create a cherry blossom tunnel along the approach. In the park, there is Churei Tower with its prayer for soldiers who died during the War and a Haiku monument for Kakio Tomizawa.



3Hizuchi Elementary School

Amai is a port town which flourished with a

A Yawatahama City official, Masatsune
Matsumura, designed schools and hospitals in




4 Kotohira Park











Oshima Island

fresh green from new leaves. In fall, it reflects red and yellow colors of maples. In winter, narcissuses and plum flowers amuse tourists. Enjoy a therapeutic walk in the woods through a 2km promenade alongside the river connecting Honmachi and Kotohira in Honai Town 350m in length. On the opposite side of the promenade, there is a river wall made the promenade, there is a river wall made with blue stones built into arrow feather shapes and traditional rows of houses.

fresh green from new leaves. In fall, it reflects red and yellow colors of maples. In winter, narcissuses and plum flowers amuse tourists. Enjoy a therapeutic walk in the woods through a 2km promenade alongside the river tounists. Enjoy a therapeutic walk in the woods through a 2km promenade, feeling the serene and mysterious atmosphere of the valley.

Town 350m in length. On the opposite side of the promenade, there is a river wall made recreation. For lunch, Somen Nagashi Noodle Flow through shapes and traditional rows of houses.

The park has a 100m roller slide and is perfect for family views of the islands in the Seto Inland Sea. Skylines of Chugoku and Kyushu Areas. The sea at dawn is a profound and delicate beauty.

Yawatahama and Consists of 5 small islands, of which 3 are connected with bridges and offer enjoyable walks in nature. The islands are about 20 min. from Yawatahama and consists of 5 small islands, of which 3 are connected with bridges and offer enjoyable walks in nature. The islands are about 20 min. from Yawatahama and consists of 5 small islands, of which 3 are connected with bridges and offer enjoyable walks in nature. The islands are about 20 min. from Yawatahama and consists of 5 small islands, of which 3 are connected with bridges and offer enjoyable walks in nature. The islands are about 20 min. from Yawatahama and consists of 5 small islands, of which 3 are connected with bridges and offer enjoyable walks in nature. The islands are about 20 min. from Yawatahama and consists of 5 small islands. On the valley.

Yawataham vatahama Oshima Islands lie in the Uwa Sea



Sightseeing map legend

To Natural Recreation Forest

Suwazaki



No.1 Air Raid Shelter



To Kawanazu Hashiramatsu To Maana no Zashiki Bina Seiyo City Mikame Town

Reijo Shikokusan

Statue of Kobodaishi

Natural Recreation Forest

Suwazaki A small headland located to the south of



A Coop Yawatahama 😩

Oji no Mori Park 📆

Yawatahama 🛞

Yashiro Junior High School [®] Yashiro

Technical High School

Meji Bridge was designated in 2010 as a Civi Engineering Heritage site by a nonprofit incorporated association, Japan Society of Civil Engineers. The reinforced concrete arch bridge, crossing over Senjo River, is the oldest such



2 Shinmachikado Parking

3 Chuo Parking

4 Station Mae Parking

●Umenodo

To Citizens'

Sport Park

Mountain bike Cross-country course

parking started

7:00~24:00 | Every 30 min: 60 Yer

the ferry landing

Evern 60 min: 100 Yen Coin operated parking First 30 min: Free

Coin operated parking

Coin operated parking

This mountain bike cross-country course is located in Yawatahama Citizens' Sports Park and is 4300m in length. Every year, an A small headland located to the south of downtown. There is a 1.8km promenade from the parking area to the edge of the headland. Seasonal flowers add colors to the area and actually used several times to protect citizens from straffing by American aircraft during the War.

A small headland located to the south of downtown. There is a 1.8km promenade from the parking area to the edge of the headland. Seasonal flowers add colors to the area and at the edge there is a white tower, which was made for praying for the souls of the fish that are harvested.

A small headland located to the south of downtown. There is a 1.8km promenade from the parking area to the edge of the headland. Seasonal flowers add colors to the area and at the edge there is a white tower, which was made for praying for the souls of the fish that are harvested.

A small headland located to the south of downtown. There is a 1.8km promenade from the parking area to the edge of the headland. Seasonal flowers add colors to the area and at the edge there is a white tower, which was made for praying for the souls of the fish that are harvested.

A small headland located to the south of downtown. There is a 1.8km promenade from the parking is al.8km promenade from the parking is still being used in Japan. There is an anecdote of a Japanese aviation pioneer. Chuhachi Ninomiya. The young Chuhachi demonstrated flying handmade kites near the bridge which is still being used in Japan. There is an anecdote of a Japanese aviation pioneer. Chuhachi Ninomiya. The young Chuhachi demonstrated flying handmade kites near the bridge which is still being used in Japan. There is an anecdote of a Japanese aviation pioneer. Chuhachi Ninomiya. The young Chuhachi demonstrated flying handmade kites near the bridge which is still being used in Japan. There is an anecdote of a Japanese aviation pioneer. Chuhachi Ninomiya. The you





dani Vallev is known for its beautiful natural mount reams and wild forests. In spring, cherry, azalea, and hydrangea bloom. In early summer the valley is covered with fresh green from new leaves. In fall, it reflects red and yellow



8Kinzanshussekiji Temple